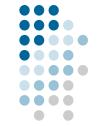
1 1/2" Grooved Motor Tube

For Somfy 400 Series Motor





Sonesse® 40 / Altus® 40 / LS 40





Allows longer fabric drop on 3" Fascia/ Cassette Systems.



For more information please contact us at:

Tel: 1.905.856.3838 or 1.800.541.2557

1.770.682.4548 (U.S. office)

Website: www.zmc.ca E-mail: contact@zmc.ca

1 1/2" Grooved Motor Tube

For Somfy 400 Series Motor



Fabric Alignment Guide

Unique fabric alignment guide for a perfect line up of the fabric on a multi-band shade application

Built-in groove

The built-in groove has been designed for a perfect fit with the motor crown and drive key for a quick and easy installation

Tesa tape provided

Double sided Tesa tape is provided for a secure and strong attachment of the fabric.

No more riveting or notching

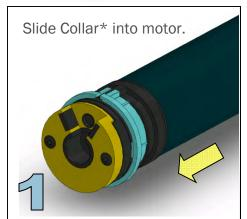


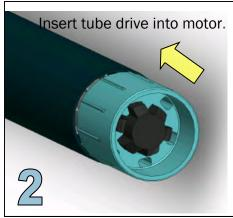


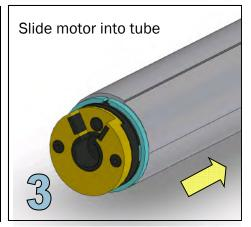
400 Series Motor



ASSEMBLY INSTRUCTIONS







Website: www.zmc.ca E-mail: contact@zmc.ca

^{*}Provided by Somfy Item N° 9147330